Servo-controlled solenoid valve NC, DN 10

Series 01.010.215



Description

2/2-way solenoid valve of nominal diameter DN 10 for use with cold and heated potable water and physically and chemically similar media. The valve is servo-controlled and normally closed (NC).

Valves of this design are double chamber valves with the inlet ninety degrees to the outlet and can be manufactured with various connections.

Coil systems for common voltage and frequency ranges are available.

Electrical operating safety is achieved by insulation class F and can be supported by an integrated protective circuit.

By using high quality insulation materials, continuous duty (100 % ED) at higher medium temperatures is possible. The glass fibre reinforced polyamide valve body persist hot water. Protection against corrosion of inner parts exposed to the medium is achieved by using stainless steel.

Applications

- Steam appliances
- Dental appliances
- Hot / cold drink dispensers
- Industrial appliances
- Air conditioning
- Agricultural implements
- Pollution equipment
- Temperature equalisers
- Dish washers
- Ice machines
- Washing machines
- Water treatment

A. u. K. Müller

Solenoid valves Control valves Special valves and systems

A.u.K. Müller GmbH & Co. KG Dresdener Str. 162 D-40595 Düsseldorf/Germany

| Tel.: | +49(0)211-7391-0 |
|-------|--------------------|
| Fax: | +49(0)211-7391-281 |

info@akmueller.de e-mail: Internet: www.akmueller.de

Characteristics

- Servo-controlled
- Normally closed (NC)
- Solenoid replaceable while medium circuit remains untouched, solenoid rotatable 4x90°
- Suitable for hot water up to 90 °C
- Similar performance for alternating- or direct current
- Long term performance capability
- Optimized water hammer characteristic by low noise emission according to EN 60730
- High operating safety by the use of high quality materials and 100% final testing of the products

Possible approvals

KTW/W270

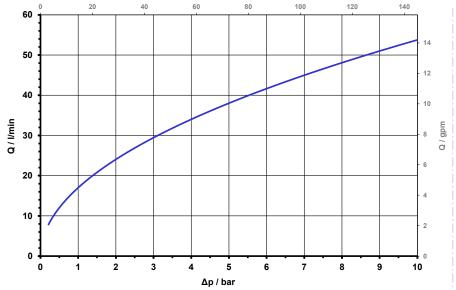
- SVGW
- WRAS
- **NSF 169**
- VDE
- UL

CSA

> Other approved versions available on request.

∆p / psi 40 60 80 100

typical performance curve



E4118

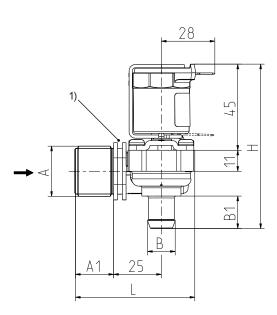
1

Servo-controlled solenoid valve NC, DN 10



A. u. K. Müller

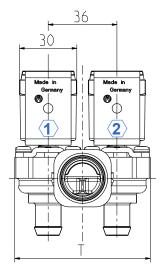
Series 01.010.215

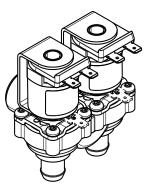




1) Fixing groove (1), (2) valve chamber

| Ma | terials |
|-----------------------|---|
| Valve body | PA 66 glass fibre reinforced PA 6/6 PPE on request PEI on request (T-medium max. 30 °C) |
| Plunger guide | stainless steel |
| Plunger and spring | stainless steel |
| Membrane and sealings | EPDM NBR (on request) VMQ (on request) |
| Coil coating | PBT,PET or epoxi resin |
| Filter (Inlet) | stainless steel POM on request (Tm : 65 °C; 90 °C / 1 h) |





Options

| Material | Inlet | | Outlet | | Length | Height | Depth |
|----------|-------------|----|--|----------|--------|--------|-------|
| | ØA | A1 | ØВ | B1 | L | Н | т |
| | | | | | | | |
| PA 66 | G 3/4 | 20 | 2x 14,5 nozzle | 17 | 63 | 86 | 71 |
| PA 6/6 | G 3/4 | 20 | 2x 14,5 nozzle | 17 | 63 | 86 | 71 |
| PA 66 | G 3/4 | 20 | 2x 11,5 nozzle | 18 | 63 | 86 | 71 |
| PA 6/6 | G 3/4 | 20 | 2x 11,5 nozzle | 18 | 63 | 86 | 71 |
| PA 66 | G 3/4 | 20 | 2x 14,5 nozzle with 7/16-20 UNF female | 17 | 63 | 86 | 71 |
| PA 66 | G 3/4 | 20 | 2x G 1/4 x 12 | 17 | 63 | 86 | 71 |
| PA 66 | G 3/4 | 20 | 2x 14,5 nozzle with 1x 12 M10 female | 17 | 63 | 86 | 71 |
| PA 66 | G 3/4 | 20 | 2x 14,5 nozzle with 7/16 UNF female | 17 | 63 | 86 | 71 |
| PA 66 | G 3/4 | 20 | 1x 14,5 nozzle 1x 14,5 nozzle with 12 G 1/8 female | 17 17 | 63 | 86 | 71 |
| PPE | .75-11,5 NH | 20 | 2x 14,5 nozzle | 17 | 63 | 86 | 71 |
| PA 6/6 | .75-11,5 NH | 20 | 2x 14,5 nozzle | 17 | 63 | 86 | 71 |
| PPE | .75-11,5 NH | 20 | 2x 11,5 nozzle | 18 | 63 | 86 | 71 |

Technical Data

| Туре | solenoid val | ve | | | |
|-------------------|---|---|--|--|--|
| Construction | 2/2-way 2 chamber valve, inlet ninety degree to outlet, servo-controlled | | | | |
| Function | NC (normali | y closed | 1) | | |
| Fitting position | any, preferably with coil upwardly | | | | |
| Media | cold and heated potable water and physically and chemically similar media | | | | |
| T-Medium | 90 | °C max | κ. | | |
| T-Ambient | 70 (60 | °C max. °C max. USA and coils MS.024, MS.025) | | | |
| DN | 10 | mm | | | |
| p-Operating | 0,2 - 10 | bar | | | |
| Cv-value | 17 | l/min | | | |
| Flow regulator | on request | | | | |
| pressure surge | according to EN 60730 | | | | |
| Coil type | MS.006, MS.024, MS.025 | | | | |
| Nominal voltages | 220 - 240 110 110 - 127 24 12 24 12 24 12 | V AC V AC V AC V AC V AC V AC V DC V DC | 50-60 Hz 50 Hz 60 Hz 50/60 Hz 50/60 Hz | | |
| | other voltages on request | | | | |
| Voltage tolerance | +10% -15% | | | | |
| Duty cycle | 100% | | | | |
| Nominal power | 8,5 W | 13 VA (AC only) | | | |
| Protection Type | IP 00 up to IP 68 | | | | |
| Coil connections | flat tabs 6,3 x 0,8 mm plug socket according to EN 175301-803 (IP65), several cable connections (IP67, IP68) | | | | |
| Insulation class | F | according to EN 60730 | | | |
| Protection class | I | according to EN 60730 (for incorporation in class I) | | | |



E4118